SHELVING

SHELVING ACCESSORIES

TROLLEYS

**HARDWARE** 

**BARWARE** 

KITCHEN EQUIPMENT

HOSPITALITY FURNITURE

# MANTOVA



# SHELVING

# **M-SPAN Shelving**

The all new M-Span shelf is designed to be easy to clean and last a lifetime for an affordable price. Made by over moulding a sub frame with Food Grade Polypropylene to produce a strong shelf in one process. This patented technique reduces the cost and the carbon footprint to benefit both the customer and the environment.

### **▶ WEIGHT LOADING:**

M-Span shelves are rated to 200kgs evenly spaced per tier up to 1200mm long. Sizes 1350mm, 1500mm are rated to 150kg evenly spaced.

Shelf clips are rated to 150kg up to 1200mm and 100kg for 1350 and 1500mm long shelves.

### ► ASSEMBLY:

M-Span Shelving is quick and simple to assemble requiring no tools. Clear access corner units and add on units use stainless steel M-Span shelf clips eliminating 2 posts.

All Shelf Posts come standard with adjustable feet.

### **▶ WARRANTY**:

M-Span Shelves: 20 Year Non Corrosion Warranty + 12 months Structural Warranty against manufacturing defects.

Posts: Choose between 304 Grade Stainless Steel and Galvanised posts. Each have a 12 month Structural Warranty against manufacturing defects.

### ► ANTI-MICROBIAL PROTECTION:


M-Span shelves have LIFE MATERIALS
Anti-Microbial Protection built in during the
manufacturing process to help maintain
hygienic food storage.

### ► AIR FLOW:

The large flat open surfaces of the M-Span shelf enhance the airflow through the holes in the surface of the shelf.

### **▶ USAGE:**

M-Span shelving is suitable for dry store, coolroom and freezer use. The large flat surfaces can be written on, this is handy for organisation or customer info.













#### M-SPAN Shelf Sizes

WI-SPAN SHEILS	MI-STAIN SHELL SIZES					
Widths		Lengths		Standard Post Heights		
310mm			. ,	3 tiers - 1200mm high		
460mm	X	600, 750, 900, 1050, 1200, 1350 and 1500mm	X	4 tiers - 1800mm high		
610mm				5 tiers - 2000mm high		

# Post Style with Real Tuff Shelves

Mantova's Post Shelving with Real Tuff removable shelves have been making life easier for thousands of Australian businesses for more then two decades. Removable shelves are easy to clean and are dishwasher proof. Cleaning your cool room one shelf at a time without having to dismantle the whole bay of shelves is a huge time and cost saving.

#### **▶** SHELVES

Frames are welded 32 mm x 2.5 mm roll formed section fitted with moulded Real Tuff shelves.

#### ▶ POSTS

Posts are manufactured from 25 mm x 25 mm x 1.2 mm tube fitted with a Mantova bullet foot allowing 32 mm of adjustment.

### **FINISHES**

- Zinc with Clear Lacquer
- Polished Stainless Steel

#### **▶** WEIGHT LOADING:

Real Tuff shelves are rated to 200kgs evenly spaced per tier up to 1200mm long. Sizes 1350mm to 1800mm are rated to 150kg evenly spaced.

Shelf clips are rated to 150kg up to 1200mm and 100kg for 1350 to 1800mm long shelves.

### WARRANTY

All components come with a 12 month Structural Warranty against manufacturing defects.







### **Real Tuff Shelf Sizes**

Widths		Lengths		Standard Post Heights
300mm				
450mm	$\vee$	000 7E0 000 40E0 4000 40E0 4E00 4CE0 and 4000	$\vee$	3 tiers - 1200mm high
525mm	$\wedge$	600, 750, 900, 1050, 1200, 1350, 1500, 1650 and 1800mm	$\wedge$	4 tiers - 1800mm high 5 tiers - 2000mm high
600mm				

### **Post Style with Wire Grid Shelves**

Mantova's Wire Grid Shelving has solid roll formed sides which are easier to clean then other brands of wire shelving. Fully welded steel corners make this shelving very strong. The solid roll formed frame gives a clean look as well as price and product name space for front of shop use.

### **▶** SHELVES

Frames are welded 32 mm x 2.5 mm roll formed section with Wire Grid of 4 mm wires spaced on 8 mm cross supports spaced at 25 mm centres.

### POSTS

Posts are manufactured from 25 mm x 25 mm x 1.2 mm tube fitted with a Mantova bullet foot allowing 32 mm of adjustment.

#### **FINISHES**

- Zinc with Clear Lacquer
- Polished Stainless Steel

### WEIGHT LOADING:

Wire shelves are rated to 200kgs evenly spaced per tier up to 1200mm long. Sizes 1350mm to 1800mm are rated to 150kg evenly spaced.

Shelf clips are rated to 150kg up to 1200mm and 100kg for 1350 to 1800mm long shelves.

### WARRANTY

All components come with a 12 month Structural Warranty against manufacturing defects.





### Wire Grid Shelf Sizes

Widths		Lengths		Standard Post Heights
300mm				
375mm				3 tiers - 1200mm high
450mm	X	600, 750, 900, 1050, 1200, 1350, 1500, 1650 and 1800mm	X	4 tiers - 1800mm high
525mm				5 tiers - 2000mm high
600mm				

MANTOVA

# **Top Track Compactus Shelving**

Ideal for wet areas, Top Track Shelving provides clear uninterrupted floor space for cleaning and trolley access. There are no floor tracks to gather debris or trip over.

Mobile assemblies are fixed to bases with large diameter heavy duty castors to ensure ease of movement. Guided between the top tracks shelving bays can be easily opened when required.



**Compactus Shelving Dimensions** 

Compactac Chorring Di	ompactae enerving eniteriorie					
Length	Widths	Height	Shelf Widths	Finishes		
up to 5500mm	600mm to 1500mm	up to 2000mm	300, 450, 525 or 600	<ul><li>Zinc Lacquered</li><li>Stainless Steel</li><li>M-SPAN</li></ul>		

M-Span, Real Tuff and Wire Shelves can be used for Top Track Compactus Shelving.

### OPTIONS

- Rear and Side Mesh Panels
- Rear and Side Ledges
- Product Stops
- Shelf Dividers









## **Post Style Project Shelving**

Post Style Project Shelving is designed to accommodate loadings of 300kg each shelf. Project Shelving is useful for applications where heavy products will be stored in large quantities and/or the conditions of use will be extreme.

### **▶** SHELF OPTIONS:

- WIRE GRID
  4mm wires at 25mm centres on
  8mm supports
- REAL TUFF SHELVES
  Moulded Shelves
  Will not rust or chip
- SOLID
   Stainless Steel or Galvanised

### ▶ POSTS

25 x 25 x 1.2mm thick with a Nylon foot giving 32mm of adjustment. A Stainless Steel foot allows for floor fixing and provides 65mm of adjustment

### **FINISHES**

- Zinc Lacquered
- Polished Stainless Steel



Re-enforced Wire Grid Shelf. Will hold 300kg per shelf



Re-enforced frame shown without Real Tuff Shelf. Will hold 300kg per shelf

### Shelf Sizes

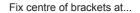
Widths		Lengths		Post Heights		
300mm	X	600, 750, 900, 1050, 1200, 1350, 1500, 1650 and 1800mm				
450mm			$\vee$	1200mm 1800mm		
525mm				2000mm		
600mm						

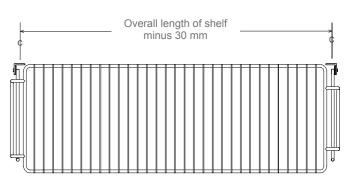
## **Wire Wall Shelving**

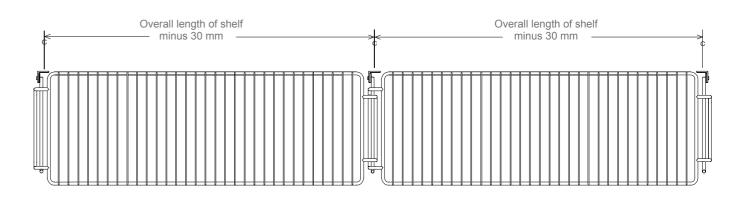
Wall mounted adjustable wire grid shelving. Wall Shelves are removable for cleaning.

- Made from 8mm frames with 4mm wires @ 25mm centres.
- Shelves are reinforced with 25mm x 3mm bars.
- Shelves are secured on brackets adjustable every 50mm to wall angles.
- Shelves share common brackets on continuous runs.









### Shelf

Part No.	Size	Finish
# SWALL6030	600 x 300	
# SWALL9030	900 x 300	Stainless Steel
# SWALL12030	1200 x 300	

### Bracket

Part No.	Size	Finish
# SB300	300mm	Stainless Steel

### Wall Angle

Part No.	Size (mm)	Finish
# SWA300	300	
# SWA450	450	
# SWA600	600	
# SWA900	900	Stainless Steel
# SWA1200	1200	
# SWA1500	1500	
# SWA1800	1800	

# **Post Style Dunnage Shelving**

Requiring no tools for assembly Mantova's Post Style Dunnage Shelving allows heavy duty shelving to be as easily set up and configured as standard shelving. Each shelf is height adjustable to suit.

### SHELVES

Will hold 400kgs

Manufactured from 25 mm x 25 mm x 1.6mm Square Tube. Designed to withstand heavy loading.

### ▶ POSTS

Posts are fitted with an adjustable bullet foot that allows for floor fixing and provides 65mm of adjustment.

Can also be fitted with an adjustable Stainless Steel Disc Foot

#### **FINISHES**

- Polished Stainless Steel
- Zinc + Lacquer
- Zinc + Powder Coat



### **Post Style Dunnage Shelving Sizes**

Depths		Lengths		Standard Post Heights
450mm	` /	600, 750, 900, 1050, 1200, 1350 and 1500mm	\ /	3 tiers - 1200mm high
525mm				4 tiers - 1800mm high
600mm				5 tiers - 2000mm high

## **Dunnage Shelves**

Dunnage shelves are used to store heavy items off the floor. For loads up to 400kg use post style dunnage shelves. For loads in excess of 400kg use the fully welded dunnage rack. Both styles are available in 2 tiers.

### ▶ SHELVES


Manufactured from 25 mm x 25 mm Square Tube. Designed to withstand heavy loading.

### ► FINISHES

- Zinc Lacquered
- Polished Stainless Steel

### OPTIONS

- Heavy Duty Stainless Disc Foot or Castors
- Fully Welded for loads in excess of 400kg







- A. Addition of central support leg for 1500, 1650 and 1800mm lengths
- B. Available in 2 tier standard post style and 2 tier fully welded
- C. Fully Welded Dunnage Shelf



### **Dunnage Shelf Sizes**

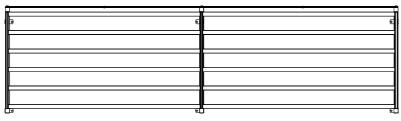
Widths		Lengths		Post Height
450mm	\ /		\	200mm
525mm	X	600, 750, 900, 1050, 1200, 1350, 1500, 1650 and 1800mm	X	achieves 150mm of ground
600mm				clearance

# **Heavy Duty Ladder Shelving**

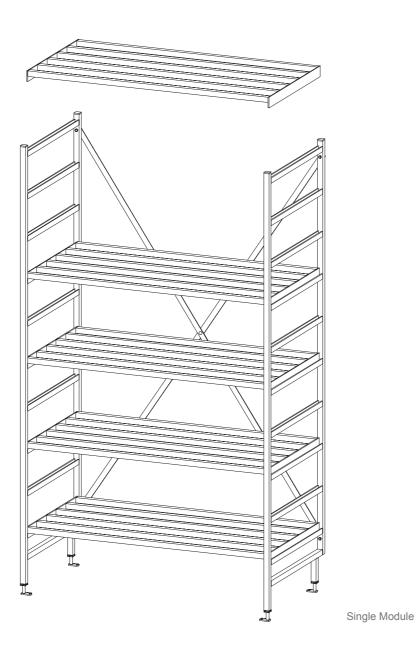
Heavy duty specification shelving designed for fast food and super market stores. Shelving consists of common end ladder style frames supporting dunnage style tiers.

- ► SHELVES
  Will hold 400kgs
- **▶** MATERIALS
  - Stainless Steel or
- Mild Steel
- ► FINISH
- Polished Stainless Steel
- Zinc Plate with Lacquer

Heavy Duty Ladder shelving must be quoted by Head Office



Double Module Top View



# **Mobile Shelving**

Mobile shelving is handy for a large workplace where goods need to be moved long distances. Also useful when access is tight and peoples movements can be blocked.

- SHELF OPTIONS
  - M-SPAN
  - Real Tuff
  - Wire Grid







Add Shelf Ledges to the perimeter of the shelves to stop your items falling off



### M-SPAN Mobile Shelf Sizes

III OI AIT IIIODIIO OII	011 0120			
Shelf Widths		Shelf Lengths		Standard Post Heights
460mm	\/	000 750 000 4050 4000 4050	1 \ /	3 tiers - 1200mm high
610mm		600, 750, 900, 1050, 1200, 1350 and 1500mm	. / \	4 tiers - 1800mm high 5 tiers - 2000mm high

### Real Tuff and Wire Grid Mobile Shelf Sizes

Widths		Lengths		Standard Post Heights
450mm	X			3 tiers - 1200mm high
525mm		600, 750, 900, 1050, 1200, 1350, 1500, 1650 and 1800mm	X	4 tiers - 1800mm high
600mm	/ \			5 tiers - 2000mm high

